



Presentation to CEC 24: Proposed Middle School Rezoning

Office of District Planning
May 25, 2021

Agenda

- Introduction and New Capacity
- Rezoning Process Review
- Proposed Rezoning Scenario and Impacts
- Discussion and Next Steps
- Contact Information
- Appendix



Introduction



New Building Q419

- New building Q419 is located at 111-10 Astoria Boulevard, in the current 24Q311 middle school zone
- Q419 is now scheduled to open for the 2022-2023 school year
- The building has a capacity of approximately 646 seats, 96 of which are for District 75 students, and is planned to house a new district middle school





Goals

- Review shared understanding of the rezoning process
- Discuss proposed zone line changes for middle schools in District 24, related to the opening of new school building Q419 for the 2022-2023 school year
- Questions to consider as we present:
 - How can rezoning promote equity and excellence in District 24?
 - How can rezoning further diversify and integrate District 24 schools?
 - Does the scenario make sense in terms of geography and impact to student travel?
 - Do the projected enrollment and utilization rates align to school needs?



Rezoning Process



What is a Rezoning?

- A zoned school is a school where priority to attend is based on residence within a defined geographical area, known as a zone
- Rezoning is a collaborative process where the geographic areas of zones are changed and/or new zones are created, as governed by Chancellor's Regulation A-185
- The Office of District Planning (ODP) works in partnership with the Superintendent, Community Education Council (CEC), school communities, and other stakeholders to develop rezoning plans
- The Superintendent ultimately submits a rezoning proposal to the CEC who votes on the plan within 45 days



Rezoning Process

(1) Need is Identified

(2) Community Engagement

(3) Data
Analysis and
Scenarios

(4) Proposal Presentations

(5) CEC Votes

- The need to rezone can be raised by the DOE, the CEC, schools, or the broader community.
- Conversations with the CEC, school principals and communities, elected officials, and other stakeholders.
- Community conversations continue throughout the rezoning process.
- Feedback informs new zone lines.

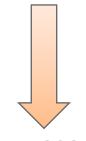
- DOE analyzes enrollment trends, demographics, school capacity, student residential and housing stock data.
- A proposal for zone line changes is presented publicly to the CEC by the Office of District Planning and the Superintendent.
- There are opportunities for public feedback and Q&A.

• CEC votes within 45 days after a proposal is submitted.




Timeline

May 2021



June 2021



September 2022

Rezoning Proposal Next Steps

May 19: Presentation of draft map to the CEC 24 Rezoning Committee (completed)

May 25: Rezoning presentation to CEC 24 and community

June 1: Joint SLT meeting with impacted schools to gather further feedback

June 15: Potential CEC vote on rezoning, pending proposal submission

Sept 2022: Rezoning plan in effect, if the rezoning proposal is submitted and approved



Rezoning Policies and Impacts

- When would a rezoning be implemented?
 - Pending submission of a rezoning proposal for approval by the CEC in 2021, proposed changes would take effect for the 2022-2023 academic year
- Which students would be impacted by a rezoning?
 - Proposed changes would primarily impact incoming sixth grade students, as well as new students to the system in 2022-2023
 - There is no impact to students currently enrolled at a school
- Which students would not be impacted by a rezoning?
 - Currently enrolled students



How does the DOE develop proposed zone lines?

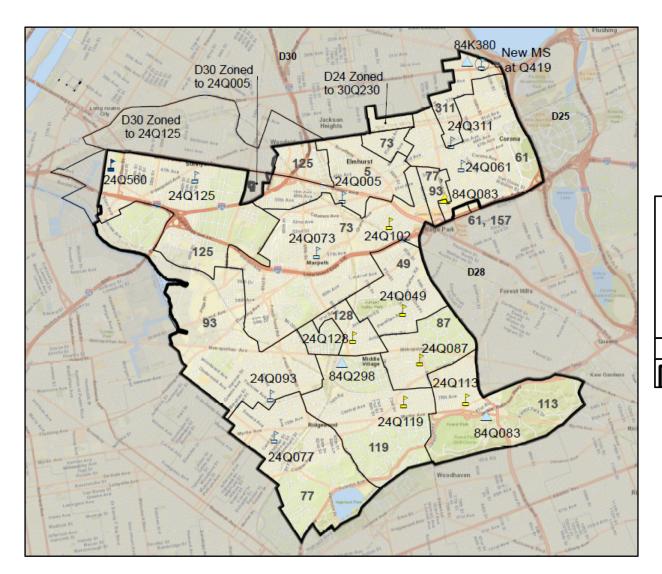
- In order to draw new zone lines, the DOE:
 - Determines the appropriate number of students that should live in each zone ("target zone size") based on space and historic demand trends
 - Projects future students residing in both existing housing and upcoming new residential construction
 - Draws new zones that:
 - Are projected to contain the target zone size for each school
 - Take into account geographic barriers and travel distance
 - Keep schools geographically within the zone boundaries
 - Honor the specific needs, diversity, and context of Corona/Elmhurst

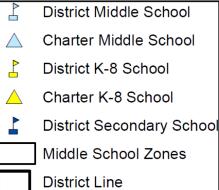


Proposed Rezoning Scenario and Impact



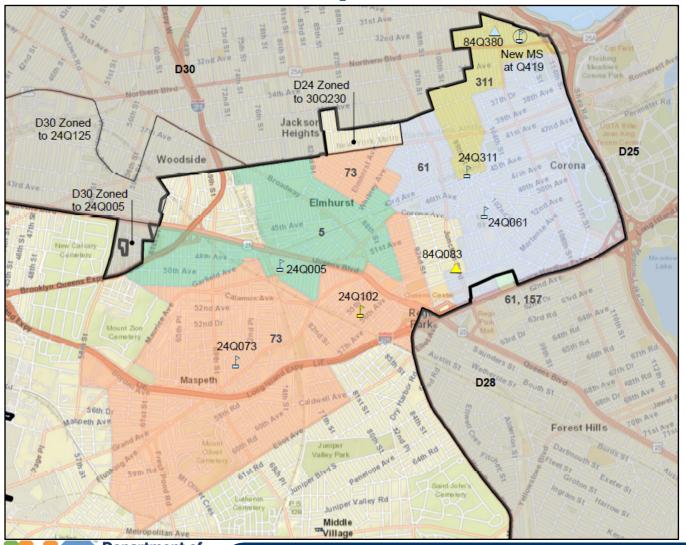
Current District 24 Middle School Zones

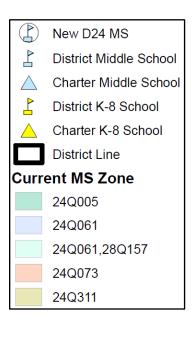






Area Impacted by Proposed Rezoning: Current Zone Map





Current Capacity and Utilization Rates

 The below chart shows current enrollment, capacity, and utilization information for schools included in the proposed scenario

DBN	School Name	Current Total Enrollment ¹	Org Capacity ²	Org Utilization ³	Capped in Past 3 Years ₄
24Q005	I.S. 5 - The Walter Crowley Intermediate School	1,746	1,580	111%	Υ
24Q061	I.S. 061 Leonardo Da Vinci	2,233	2,163	103%	Υ
24Q073	I.S. 73 - The Frank Sansivieri Intermediate School	2,005	1,999	100%	N
24Q311	Corona Arts & Sciences Academy	756	814	93%	Υ

- 1. Based on three-year weighted average of 2018-19, 2019-20, and 2020-21.
- 2. Based on 2019-2020 Blue Book
- 3. Based on 2019-2020 Blue Book for capacity and three-year weighted average of 2018-19, 2019-20, and 2020-21 for enrollment
- 4. Based on 2017-2019 data from the Borough Field Office

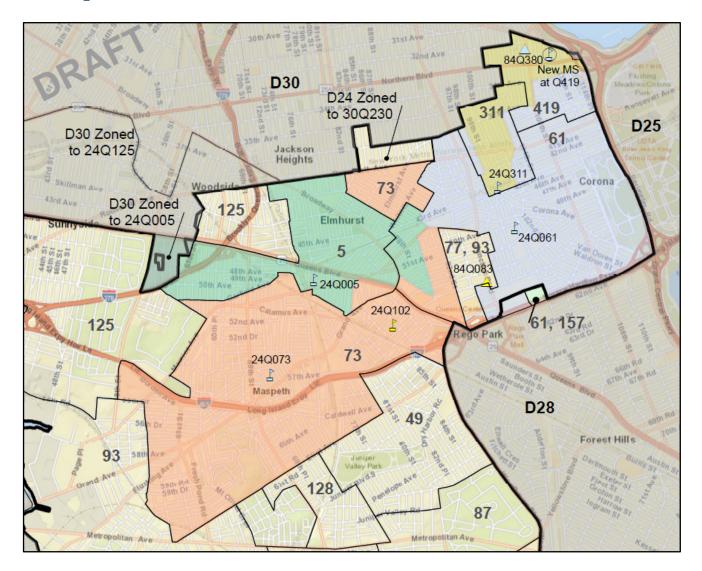


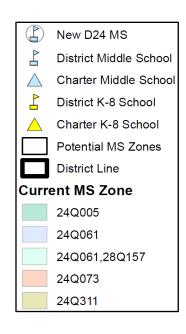
Interpreting the Proposed Maps

- The colors represent existing zones
- The thick black lines represent proposed zone lines
- The green represents open space
- Proposed zone lines go down the middle of the street
- The number of students who live in a zone does not correlate to how large a zone is geographically
- Every city block is accounted for on the maps and in school zones, not just residential areas



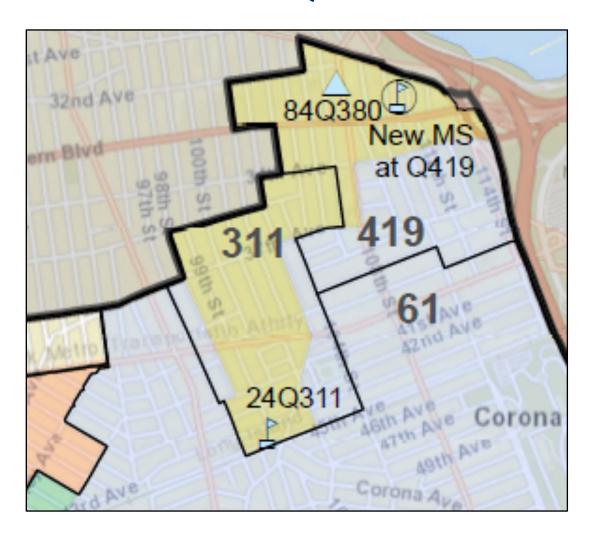
Proposed Middle School Zones

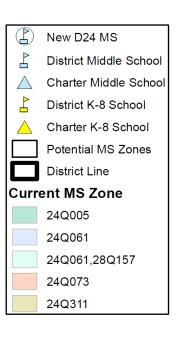






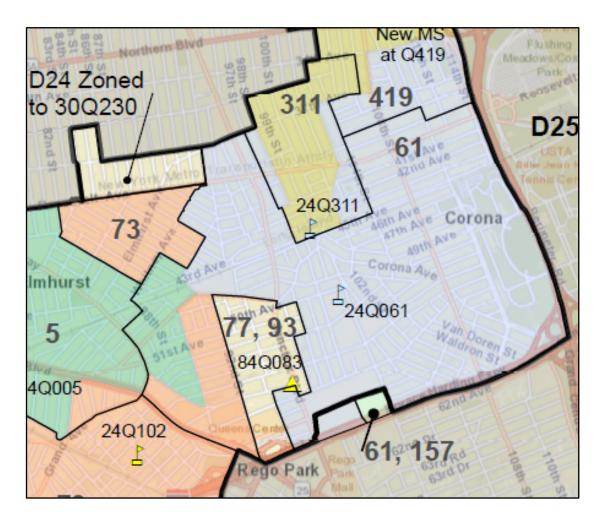
Proposed Middle School Zones - New MS Zone / Q311 Zone detail

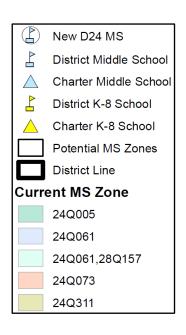






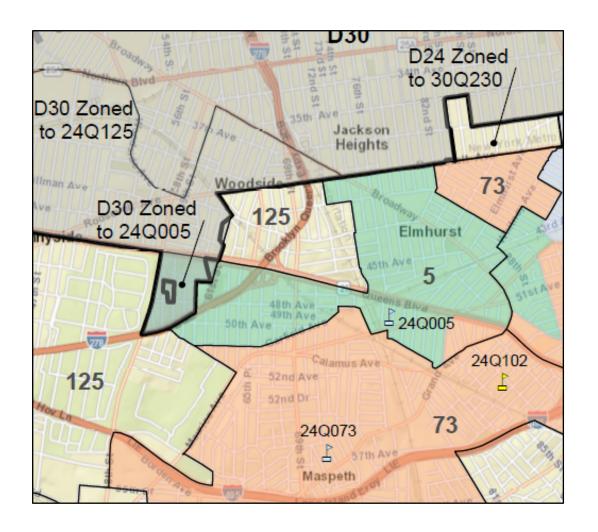
Proposed Middle School Zones - Q061 Zone detail

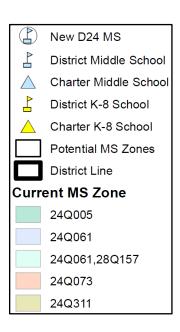






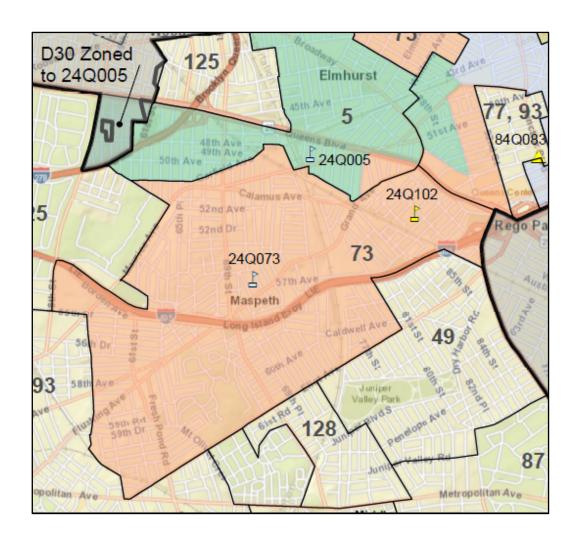
Proposed Middle School Zones - Q005 Zone detail

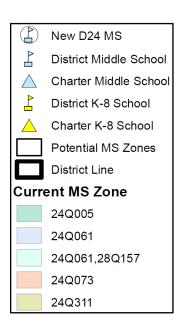






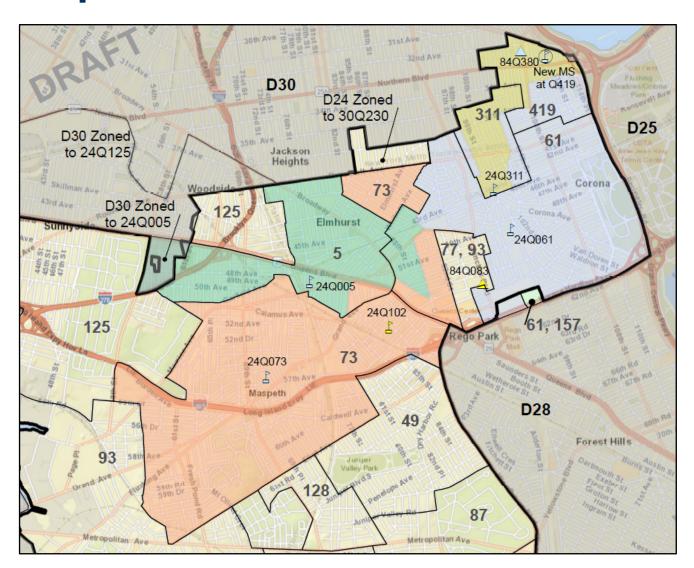
Proposed Middle School Zones - Q073 Main Zone detail








Proposed Middle School Zones







Projected Capacity & Utilization Rates

 The below chart shows projected enrollment and utilization information for the schools included in the proposed scenario

DBN	School Name	Projected Total Enrollment	Projected Org Utilization	Change
24Q005	I.S. 5 - The Walter Crowley Intermediate School	1,550-1,580	95-100%	Decrease
24Q061	I.S. 061 Leonardo Da Vinci	1,983-2,013	90-95%	Decrease
24Q073	I.S. 73 - The Frank Sansivieri Intermediate School	1,826-1,856	90-95%	Decrease
24Q311	Corona Arts & Sciences Academy	705-735	87-92%	No Change
24QTBD	New M.S. @ Q419	513-543	93-99%	New School



Discussion and Next Steps



Discussion

- Some guiding questions to consider as we discuss further:
 - What feedback do you have on the proposed zone lines presented?
 - How does this rezoning scenario promote equity and excellence in District 24?
 - Does the scenario make sense in terms of geography and impact to student travel?
 - Do the projected enrollment and utilization rates align to school needs?



Next Steps

- Tonight is an opportunity to provide feedback on the proposed map and plan.
- There will be opportunities for continued discussions with school communities, CEC 24, principals, SLTs, and other stakeholders.
- The NYCDOE will use feedback from the community to inform continued development of the proposed zone lines and plans to share any changes in the coming weeks
- We are aiming to present a formal rezoning proposal June 15 for CEC 24 to vote on for 2022-2023 school year implementation, pending further meetings and discussion.



Contact Information

Madelene Chan, District 24 Community Superintendent

MChan2@schools.nyc.gov

Jai Griem, District Planning

JGriem@schools.nyc.gov

Community Education Council 24

CEC24@schools.nyc.gov

Office of District Planning

QueensZoning@schools.nyc.gov



Appendix



Appendix A: Current and Projected Sixth Grade Enrollment

DBN	School Name	Current Sixth Grade Enrollment ¹	Projected Sixth Grade Enrollment ²
24Q005	I.S. 5 - The Walter Crowley Intermediate School	572	490-500
24Q061	I.S. 061 Leonardo Da Vinci	719	585-595
24Q073	I.S. 73 - The Frank Sansivieri Intermediate School	575	555-565
24Q311	Corona Arts & Sciences Academy	227	215-225
24QTBD	New M.S. @ Q419	N/A	165-175

^{1.} Current enrollment based three-year weighted average of 2018-19, 2019-20, and 2020-21.



Appendix B1: Current Middle School Section Counts

DBN	School Name	Sections per Grade ¹	Self- Contained ¹
24Q005	I.S. 5 - The Walter Crowley Intermediate School	19-20	11
24Q061	I.S. 061 Leonardo Da Vinci	23	22
24Q073	I.S. 73 - The Frank Sansivieri Intermediate School	19-25	13
24Q311	Corona Arts & Sciences Academy	6-10	5

^{1.} Section counts based on 2019-20.



Appendix B2: Projected Middle School Section Counts

DBN	School Name	Projected Sections per Grade ¹	Projected Self- Contained
24Q005	I.S. 5 - The Walter Crowley Intermediate School	18	10
24Q061	I.S. 061 Leonardo Da Vinci	21	19
24Q073	I.S. 73 - The Frank Sansivieri Intermediate School	18-21	13
24Q311	Corona Arts & Sciences Academy	8	5
24QTBD	New M.S. @ Q419	6	4

^{1.} Projected when rezoning is at scale.



Appendix C: Average Class Sizes

DBN	School Name	Current Grades 6-8 ¹	Projected Grades 6-8 ²
24Q005	I.S. 5 - The Walter Crowley Intermediate School	29	27-29
24Q061	I.S. 061 Leonardo Da Vinci	29	27-29
24Q073	I.S. 73 - The Frank Sansivieri Intermediate School	28	27-29
24Q311	Corona Arts & Sciences Academy	29	27-29
24QTBD	New M.S. @ Q419	N/A	26-28

^{1.} Current class sizes based 2019-2020

^{2.} Projected class sizes when rezoning is at scale



Appendix D1: Current Sixth Grade Zone Demand

DBN	School Name	Current Zone Retention ¹	Current Zone Enrollment²
24Q005	I.S. 5 - The Walter Crowley Intermediate School	73%	70%
24Q061	I.S. 061 Leonardo Da Vinci	51%	98%
24Q073	I.S. 73 - The Frank Sansivieri Intermediate School	42%	61%
24Q311	Corona Arts & Sciences Academy	55%	97%

^{2.} Zone enrollment based on a three-year weighted average of 2018-19, 2019-20, and 2020-21.



^{1.} Zone retention based on a three-year weighted average of 2018-19, 2019-20, and 2020-21.

Appendix D2: Projected Sixth Grade Zone Demand

DBN	School Name	Projected Zone Retention	Projected Zone Enrollment
24Q005	I.S. 5 - The Walter Crowley Intermediate School	70-80%	65-75%
24Q061	I.S. 061 Leonardo Da Vinci	45-55%	90-100%
24Q073	I.S. 73 - The Frank Sansivieri Intermediate School	45-55%	55-65%
24Q311	Corona Arts & Sciences Academy	65-75%	90-100%
24Q419	New M.S. @ Q419	55-65%	90-100%

^{1.} Projected zone retention and zone enrollment when rezoning is at scale



Appendix E: Sixth Grade Zone Sizes

DBN	School Name	Current Sixth Grade Zone Size ¹	Projected Sixth Grade Zone Size ²
24Q005	I.S. 5 - The Walter Crowley Intermediate School	548	490-510
24Q061	I.S. 061 Leonardo Da Vinci	1,378	1,260-1,280
24Q073	I.S. 73 - The Frank Sansivieri Intermediate School	840	755-775
24Q311	Corona Arts & Sciences Academy	402	320-340
24Q419	New M.S. @ Q419	N/A	300-320

^{2.} Projected zone size when the rezoning is at scale.



^{1.} Current zone size is based on a three-year weighted average of 2018-19, 2019-20, and 2020-21, and include shared zones.

Appendix F1: Current Sixth Grade (Zone) Demographics - Ethnicity¹

DBN	School Name	Asian	Black	Hispanic	White	Other
24Q005	I.S. 5 - The Walter Crowley Intermediate School	51%	3%	42%	3%	1%
24Q061	I.S. 061 Leonardo Da Vinci	8%	4%	86%	2%	-
24Q073	I.S. 73 - The Frank Sansivieri Intermediate School	34%	1%	47%	17%	1%
24Q311	Corona Arts & Sciences Academy	2%	2%	95%	1%	-

^{1.} Current enrollment based three-year weighted average of 2018-19, 2019-20, and 2020-21.



Appendix F2: Projected Sixth Grade (Zone) Demographics - Ethnicity¹

DBN	School Name	Asian	Black	Hispanic	White	Other
24Q005	I.S. 5 - The Walter Crowley Intermediate School	45-55%	0-10%	35-45%	0-10%	0-10%
24Q061	I.S. 061 Leonardo Da Vinci	10-20%	0-10%	75-85%	0-10%	0-10%
24Q073	I.S. 73 - The Frank Sansivieri Intermediate School	25-35%	0-10%	45-55%	15-25%	0-10%
24Q311	Corona Arts & Sciences Academy	0-10%	0-10%	88-98%	0-10%	0-10%
24Q419	New M.S. @ Q419	0-10%	0-10%	88-98%	0-10%	0-10%



Appendix G1: Current Sixth Grade (Zone) Demographics - % Poverty¹

DBN	School Name	Current % (Zone)¹	Projected% (Zone)2
24Q005	I.S. 5 - The Walter Crowley Intermediate School	76%	70-80%
24Q061	I.S. 061 Leonardo Da Vinci	90%	85-95%
24Q073	I.S. 73 - The Frank Sansivieri Intermediate School	70%	65-75%
24Q311	Corona Arts & Sciences Academy	95%	90-100%
24QTBD	New M.S. @ Q419	N/A	90-100%

^{1.} Students who are economically disadvantaged are FRL income-eligible; current % are based on a three-year weighted average of 2018-19, 2019-20, and 2020-21.

